

A Study between Lumbar Epidural and Spinal Anesthesia in Elective Caesarean Section in Rural Women in Bangladesh

Pankaj Kumar Mohanta^{1*}, Atiur Rahman², Paresh Chandra Halder³, Shamsunnahar Tania⁴

¹Assistant Professor, Dept. Head of Anesthesiology, Sheikh Sayera Khatun Medical College, Gopalgong, Bangladesh.
 ²Professor, (Current Charge) and Department Head of Anesthesiology, TMSS, Bogra, Bangladesh.
 ³Assistant Professor, Dept. of Anesthesiology, Sheikh Sayera Khatun Medical College, Gopalgong, Bangladesh.

⁴Medical Officer, 250 Beded General Hospital, Chandpur, Bangladesh.

ABSTRACT

Objective: Present study was conducted to evaluate effectiveness of lumbar epidural and spinal anaesthesia in elective caesarean section.

Methods: This experimental study is conducted at tertiary medical college hospital, Gopalgong. Written informed consent from 100 patients were obtained for this experimental study. Purposive sampling technique was used.

Results: During the study, where in group-A 52.02% women were in their first pregnancy followed by 28.28% were 2nd pregnancy, 19.7% were multi gravid women. where in group-A, 35% had hypotension where as in group-B it was 11%. group-A, 30% patients were Highly satisfied where as in group-B it was 65%. The patients selected for the study was divided into two groups: Group – I (Spinal): 50 Patients selected, Group – II (Epidural): 50 patients selected.

Conclusion: From our result and study we can conclude that, continuous epidural technique which allowed mother early

breastfeeding and ambulation. Further studies are needed for better outcome.

Keywords: Lumbar Epidural Anaesthesia, Spinal Anaesthesia, Cesarean Section (CS).

*Correspondence to:

Dr. Pankaj Kumar Mohanta,

Assistant Professor,

Department Head of Anesthesiology, Sheikh Sayera Khatun Medical College, Gopalgong, Bangladesh.

Article History:

Received: 13-11-2019, Revised: 06-12-2019, Accepted: 04-01-2020

Access this article online	
Website: www.ijmrp.com	Quick Response code
DOI: 10.21276/ijmrp.2020.6.1.006	

INTRODUCTION

A Cesarean Section (CS) is usually performed when a vaginal delivery would put the baby's or mother's life at risk. But in recent times it is also performed upon request of mother. In case of an elective CS, there is enough time to evaluate the mother and to determine the type of anesthesia. Regional anesthesia has the advantage over general anaesthesia by allowing mother to remain awake during delivery.¹ Postoperative pain is also better managed with regional anesthesia. Moreover, in regional anesthesia, the patients are able to share the experience of delivery, which may enhance parents baby bonding. Beside this, anesthesia related maternal mortality is also decreased when CS is done under regional anesthesia.^{2,3}

But regional anesthesia is not without side effect. Potential adverse effects common to both spinal and epidural anesthetic techniques include: failure to provide adequate anesthesia, maternal hypotension, post dural puncture headache (PDPH), nerve and vascular injury and backache and infection over the injection site etc.^{4,5} Though both spinal and epidural techniques

are the popular regional anesthesia for CS; but the acceptability differs in different regions of the world in different time.

In this study our main goal is to evaluate effectiveness of lumbar epidural and spinal anesthesia in elective caesarean section.

OBJECTIVE

General Objective

To evaluate effectiveness of lumbar epidural and spinal anesthesia in elective caesarean section.

Specific Objective

- To identify baseline values of mean BP and Heart rate.
- To detect intra operative events between two groups

METHODOLOGY

Type of Study: Experimental study

Place of Study: Tertiary Medical College and Hospital, Gopalgong

Study Population: Written informed consent from 100 patients were obtained for this experimental study.

Sampling Technique: Purposive

Method: During the study, after taking consent from the patients, The patients had the normal history of single pregnancy and an ASA physical status I & II. Pre-anaesthetic assessments were done on the day before surgery. The patients with suspected or manifest bleeding disturbances, gross abnormality in vertebral column, infection in the back, presence of liver and kidney diseases, patient taking anticoagulant and patient with pregnancy induced hypertension (PIH) or preeclampsia were excluded from the study. The patients selected for the study was divided into two groups: Group – I (Spinal): 50 Patients selected, Group – II (Epidural): 50 patients selected.

Data Analysis: After collection, data were entered into a personal computer and were edited, analyzed, plotted in graphs and tables. Data were analyzed by chi square test, Mann Whitney U tests, using the SPSS version 20.

RESULTS

In table-1 shows age distribution of the patients where most of the patients in both group belong to 21-50 years age.

In table-2 shows educational status of the patients where in group-A, only 2% patients were completed their graduation where in group-B 5%.

In table-3 shows parity distribution of the study group, where in group-A 52.02% women were in their first pregnancy followed by 28.28% were 2nd pregnancy, 19.7% were multi gravid women.

In figure-1 shows residential area of the patients where 90% patients were from rural.

In table-4 shows the baseline values of mean BP and Heart rate where there is no significant difference between the two groups.

In figure-2 shows comparison of intra operative events between two groups where in group-A, 35% had hypotension where as in group-B it was 11%.

In table-5 shows Level of maternal satisfaction where in group-A, 30% patients were highly satisfied where as in group-B it was 65%.

In figure-3 shows post-operative interview of the mothers where 70% patients were complain of pain in the first night where as in group-B it was 5%.

Table 1: Age distribution of the patients			
Age group	Group-A, %	Group-B, %	
21-30	35%	30%	
31-40	55%	65%	
41-50	10%	5%	

Table 2: Distribution of the patients according to educational status of the patients

Education of patients parents:	Group-A, %	Group-B, %
Illiterate	20%	25%
Primary	9%	12%
Secondary	23%	15%
Higher-secondary	41%	10%
Graduation or more	2%	5%

Table 3: Parity distribution of the pregnant women

Parity	Group-A, %	Group-B, %
Primi graida	52.02%	50%
2 nd pregnancy	28.28%	30%
Multi graida	19.70%	20%

Table 4: The baseline values of mean BP and Heart rate.

Variable	Group-A, %	Group-B, %
SBP in mm of Hg	117.58±12.08	119.30±1195
DBP in mm of Hg	77.56±9.63	78.24±9.21
MAP in mm of Hg	92.5± 6.47	93.7 ± 5.30
HR in beats per min.	80.3± 7.29	82.45±6.25

Table 5: Level of maternal satisfaction

Variable	Group-A, %	Group-B, %
Highly satisfied	30%	65%
Fairly satisfied	50%	25%
Not satisfied	20%	10%

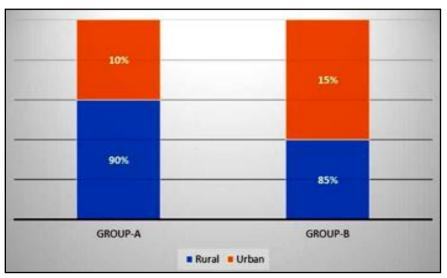


Figure 1: Residential area of the patients.

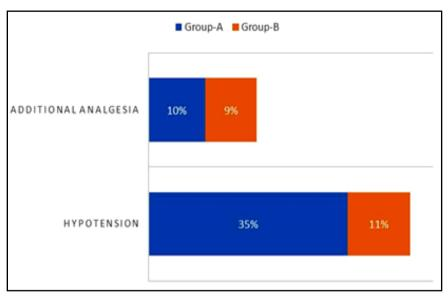


Figure 2: Comparison of intra operative events between two groups.

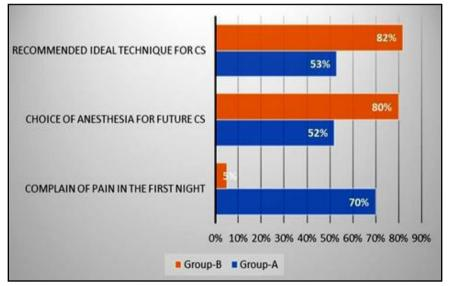


Figure 3: Post-operative interview of the mothers.

DISCUSSION

The regional anesthetic techniques are widely accepted for elective cesarean section. In the study we tried to find out an ideal regional technique considering better outcome of mother. The parameters taken into account to compare the two techniques arehemodynamic stability, need for additional analgesics, maternal comfort, postoperative pain management, and overall maternal satisfaction. The present and previous experiences of mothers were also compared.

Recommendation of the mothers about anesthetic technique for CS has also been taken into account. Regional anesthesia results in less neonatal exposure to drugs.^{6,7} But with Spinal technique the potential for hypotension possess the greatest threat to the mother and fetus.⁷

Although the incidence of hypotension is not frequent in epidural technique but it occurs earlier and more rapidly with the spinal approach. Hypotension lowers maternal mean arterial pressure (MAP) and uteroplacental perfusion.⁸

It was found that mothers of epidural group were highly satisfied in comparison to spinal group and the number of mother not satisfied with the anesthetic technique is high in spinal group (P< 0.01).

Post-operative pain relief was better maintained by continuous infusion of analgesics through epidural catheter. Whereas, analgesia in the spinal group was maintained with intramuscular opioids or NSAIDs.

In the postoperative interview, a significantly higher number of mothers of epidural group (P<0.01) told that they did not feel pain on the postoperative night. The mothers who were comfortable in the intraoperative period and those who did not feel pain in the post-operative period had choosen the technique for their future cesarean delivery and also recommended the technique as a ideal for elective cesarean section (P< 0.01).

CONCLUSION

From our study we can conclude that, continuous epidural technique which allowed mother early breastfeeding and ambulation.

REFERENCES

1. Reisner L. Anesthesia for cesarean delivery. Clinical Obstetrics and Gynecology 1987: 30(3):539-51.

2. Hawkins JL, Koonin LM, Palmer SK, GibbsCP. Anesthesiarelated deaths during obstetric delivery in the United States 1979-1990, Anesthesiology1997; 86(2): 277-84.

3. Hibbard BM, Anderson MM, Drife JO, Tighe JR, Gordon G, Willatts S, et al. Deaths associated with anaesthesia. In: Rubery E, Bourdillon P editor(s). Report on confidential enquiries into maternal deaths in the United Kingdom 1991-1993. Norwich: HMSO 1996:87-102.

4. Ezri T, Szmuck P, Evron S, Geva D, Hagay Z, Katz J. Difficult airway in obstetric anesthesia: a review. Obstetrical and Gynecological Survey 2001; 56(10): 631-41.

5. Weeks SK. Postpartum headache. In: Chestnut DH eds. Obstetric anaesthesia. St. Louis: Mosby; 1999: 621-38.

6. Weir EC. The sharp end of the dural puncture. BMJ 2000; 320:127.

 Hawkins JL, Beaty BR, Gibbs CP. Update on obstetric anesthesia practices in the US.Anesthesiology1999; 90(4AS):53A.
 Scott DB. Tunstall ME. Serious complications associated with epidural/spinal blockade in obstetrics: a two-year prospective study. n Journal of Obstetric Anesthesia1995; 4: 133-9. Source of Support: Nil.

Conflict of Interest: None Declared.

Copyright: © the author(s) and publisher. IJMRP is an official publication of Ibn Sina Academy of Medieval Medicine & Sciences, registered in 2001 under Indian Trusts Act, 1882.

This is an open access article distributed under the terms of the Creative Commons Attribution Non-commercial License, which permits unrestricted non-commercial use, distribution, and reproduction in any medium, provided the original work is properly cited.

Cite this article as: Pankaj Kumar Mohanta, Atiur Rahman, Paresh Chandra Halder, Shamsunnahar Tania. A Study between Lumbar Epidural and Spinal Anesthesia in Elective Caesarean Section in Rural Women in Bangladesh. Int J Med Res Prof. 2020 Jan; 6(1):19-22. DOI:10.21276/ijmrp.2020.6.1.006